RESEARCH

Open Access

CrossMark

The cost calculation method of construction 3D printing aligned with internet of things

Hongxiong Yang¹, Jacky K. H. Chung², Yuhong Chen² and Yijia Li^{1*}

Abstract

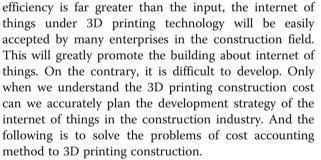
It is controversial that the cost of construction 3D printing is lower than the conventional construction in academic field. The reason is that some scholars have confused attributes between construction 3D printing and traditional construction. The cost calculation of construction 3D printing cannot follow the rules in conventional construction because construction 3D printing was identified as both industrial product and construction product. This paper proposed a new approach to cost calculation of construction 3D printing concerning both the properties of industrial and construction product. The cost elements and calculation methods of onsite and offsite 3D printing were discussed and concluded. The comparison of cost composition among conventional construction, onsite construction 3D printing, and offsite construction 3D printing was presented as well. The paper put forward the idea of cost calculation about industrialized construction, and it solved the problems of cost calculation among different construction technologies.

Keywords: Construction 3D printing, Offsite 3D printing, Onsite 3D printing, Conventional construction, Cost composition, Cost calculation

1 Introduction

The existing computer network in intelligent construction engineering is the internet of things; it include the external network, the internal network, the bus network, the language network, the intelligent special network, and the metropolitan area network connection. At the construction site, the internet of things can enable construction machinery, equipment, materials, structures, and even templates to "talk" with the central platform to obtain key performance parameters. The technology of construction 3D printing is the application basis of the internet of things in the construction field. It is the internet among construction workers, construction equipment, construction sensors, and so on. This technology can ensure the smooth progress of the buildings on the internet. The buildings built under 3D printing technology are called 3D printing construction. If the cost of the 3D printing construction is low or the output

¹School of Management, Tianjin University of Technology, Binshuixi Road, Xiqing District, Tianjin 300384, China



The construction 3D printing (C3DP) was first introduced by James B Gardiner in 2011 and refers to buildings constructed with the 3D printing technology. There are two types of C3DP. That is onsite and offsite C3DP. In offsite C3DP, the units or components are printed in the factory and then transported to site for assembly. In onsite C3DP, the units are constructed at the site directly. Currently, there are some cases of 3D printed buildings. The Chinese company Yingchuang had successfully printed the office buildings in Dubai, and Huashang Luhai Ltd. had printed the first integrated non-modular house in Beijing. The 3D printing is a new technology which shows



© The Author(s). 2018 **Open Access** This article is distributed under the terms of the Creative Commons Attribution 4.0 International License (http://creativecommons.org/licenses/by/4.0/), which permits unrestricted use, distribution, and reproduction in any medium, provided you give appropriate credit to the original author(s) and the source, provide a link to the Creative Commons license, and indicate if changes were made.

^{*} Correspondence: liyijia987280@126.com

Full list of author information is available at the end of the article

its advantage in constructing irregular buildings. To conventional construction, the cost of the flat wall is cheaper than the curved and irregular wall. On the contrary, the cost of C3DP is irrelevant to the shape [1, 2].

As a new construction technology, the cost of C3DP remains controversial on whether the C3DP is higher or lower than conventional construction [3, 4]. There are two reasons why it is still a controversial topic. Firstly, the comparison was made based on the part of the factors influencing the whole cost. Secondly, the cost calculation lacked overall understanding and analysis to construction. Therefore, it is necessary to study the calculating method and cost structure of construction. The cost calculation of conventional construction has been fully developed globally, whereas, for C3DP, there is no structured bill of quantities, budget quota, and pricing basis, which confuse its cost calculation.

Some scholars thought that C3DP shortened the construction duration and reduced the labor cost and material waste [2, 5]. In particular, the cost of formwork is reduced, because C3DP technology does not need to use formwork [6, 7]. The C3DP also improved the buildability, functional integrity, and accuracy of construction [6, 7]. Bos et al. [8] and Hager et al. [9] believed that C3DP could reduce the cost of construction techniques to a great extent. Yingchuang, a high-tech enterprise of C3DP in Shanghai, China, claimed that C3DP could save 30 to 60% of construction materials and shortened 50 to 70% of construction duration while the labor cost could be reduced by about 50 to 80% [6]. Jinghua and Huxin [10] said that materials used in C3DP mainly come from construction waste. Thus, the cost of construction material should be lower than traditional construction. Liping et al. [11] studied the material of the world's first 3D printed five-storey building in Suzhou, which is constructed by Yingchuang. They proved that the material comes from the construction waste, cement, organic binder, and fibers. However, Gosselin et al. [12] believed that the overall material cost of C3DP was higher than the cost of traditional construction material due to the special properties of concrete and other materials required by C3DP. Nathalie et al. considered that there was not too much difference between the cost of material and labor in C3DP and the cost of traditional in-situ reinforced concrete [13]. They believed that comparing to the traditional construction method, 3D printing technology only revealed its advantage in cost in building the complex shape structures [13].

Different scholars have different opinions about the buildings built by new construction technologies. Ling et al. [14] proposed that it is correct to separate the building structure part and building filling the material part and list out the prefabricated components for cost calculation. Shuang and Chunyan [15] proposed that for

prefabricated and assembled buildings, their cost were the conventional construction cost added the manufacturing, transportation, and assembling cost. Erman [16] proposed that the cost of construction components ought to be counted as the material cost of onsite work and calculated as cost of construction measures. These researches tried to amend method of cost calculation for new construction technologies from the different perspectives, such as the SI system, or the "Specification for Valuation of Bill of Quantities for Construction Projects." These provided the insights for C3DP.

2 Dual property of C3DP

Industrial and construction products are two most common products in life. Industrial products are manufactured in factories according to the uniform procedures in batches and categories, whereas the construction products are eventually built at construction site directly on the foundation as specified according to the pre-approved designs. Although the components design are standardized and uniform within a certain country or region, for each construction product, the structure, building material, construction management, and construction methods are distinctively different from each other due to the difference of natural resources, techniques, and economic situation. Therefore, each construction product is uniquely built.

Meanwhile, the construction usually exists outdoors because of the huge size of the product which no factory can accommodate. Even in the construction industrialization, the prefabricated components have to be assembled outdoors after being manufactured at factories.

For offsite C3DP, the components printed with automated 3D printers belong to industrial products. But the process that these components are transported to the site and assembled belongs to construction products. For onsite C3DP, the printers are located on the pre-assigned location and print the structured building with automated control, which is typical industrial production process. Therefore, it is obvious that the C3DP is characterized as both industrial and construction production process [13, 16–18], which shall be reflected in its cost composition and calculation method. The above characteristics of industrial product, construction products, and C3DP are shown in Table 1 in great detail.

3 The analysis of influencing factors of cost calculation in C3DP

The cost calculation formulas of industrial and construction products are the following:

Cost of industrial product = material cost +labor cost + manufacturing cost

(1)

Characteristics	Properties of industrial product	Properties of construction product	Properties of C3DP
Cost calculation characteristics	Batch production. Total cost is shared among each product.	Cost is calculated as per component of construction product.	Solely characterized with properties of the construction product, because the cost of each 3D printed unit is calculated individually.
Variation of cost calculation with time	Cost is calculated after manufacturing. No variation in cost after the product is manufactured.	Cost is calculated before the construction during the bidding stage. The final cost will change due to unforeseen factors during construction.	Characterized by properties of both industrial and construction product, because the cost is calculated before construction through estimation, budgeting and bidding to select contractors before printing, while there is no obvious variation in cost during construction due to the low chance of unforeseen factors in the controllable 3D printing process.
Party which determines the cost calculation	Cost calculation is determined by manufacturer.	Cost is calculated by both owner and contractor. Either party alone is not able to determine the final cost.	Solely characterized with properties of the construction product, because the cost is determined by both owner and contractor through bidding and settlement.
Composition of cost calculation	Products of similar industry share similar manufacturing process and raw material. Cost compositions are stable without obvious variations across geometric regions.	There are obvious variations for each construction products and across geometric regions due to distinctive geometric and geographic conditions.	Solely characterized with properties of the industrial product, because the cost compositions are stable across different geometric regions.

Table 1 The dual property of C3DP

Table 2 Influencing factors of cost calculation in C3DP

Product properties	Influencing factors		Conventional	Offsite C3DP		Onsite
			construction	Printing stage	Assembling Stage	C3DP
Both industrial and	Labor cost					
construction product	Machine cost		\checkmark		\checkmark	
	Material cost		\checkmark		\checkmark	\checkmark
	Тах					\checkmark
	Profit		\checkmark		\checkmark	\checkmark
Construction product	Cost for taking measures	Safety, health, and environment	\checkmark		\checkmark	\checkmark
		Additional cost for night work	\checkmark		\checkmark	\checkmark
		Second removal cost	\checkmark		\checkmark	\checkmark
		Additional cost in winter-rainy season	\checkmark		\checkmark	\checkmark
		Cost of construction and equipment protection			\checkmark	\checkmark
		Scaffolding fee	\checkmark			
		Concrete formwork and support fee	\checkmark			
	Charges	Pollution discharge cost	\checkmark		\checkmark	\checkmark
	Management fee				\checkmark	
Industrial product	Manufacturing cost	Detailed design cost				\checkmark
		Electricity and water charges for printing				\checkmark
		Depreciation of equipment				\checkmark
		Intangible amortization				\checkmark
		Salaries				\checkmark
		Labor protection expense				\checkmark
		Environment protection fee				\checkmark
		Loss during machine maintenance		\checkmark		

Table 3 Cost calculation of printed components

No.	Cost composition	Cost calculation
(1)	Factory price	= (a) + (b) + (c) + (d)
(a)	Cost of 3D printing	= Direct labor cost and material cost
(b)	Manufacturing cost	 Detailed design cost + electricity and water charges for printing + depreciation of equipment + intangible amortization + salaries + labor protection expense + environment protection fee + seasonal cost + loss during machine maintenance
(C)	Management fee	= Management cost + accounting cost + sales cost
(d)	Profit	Determined by manufacturers
(2)	Transportation cost	= Transportation distance \times unit price
(3)	VAT	According to local regulations
	Final cost of printed components	= (1) + (2) + (3)

Cost of construction product = equipment cost

+construction installation cost

+construction cost (other cost) + reserve + interest (2)

In which, the construction installation cost can be calculated based on either sub-engineering tasks or the composition of cost.

For sub-engineering task-based calculation:

Table 4 Cost	calculation	of onsite	assembly	/
lable 4 Cost	calculation	of onsite	assembly	1

Construction installation cost

= sub-engineering costs + cost of taking measures +other cost + charges + taxes

For cost composition-based calculation:

It is obvious that the cost is jointly determined by various factors and the compositions of industrial and construction product are different. A detailed composition structure of cost for these two types of products is presented in Table 2. To simplify the analysis, the discussion in this paper is based on assumption that there is no loan and no unforeseen factors. Thus, the reserve and interest during construction will not be included.

The salaries, insurance, allowance, and the provident fund are included in labor cost. The taxes are determined according to the authority regulations. For the category "charges," insurance and housing fund are counted into labor cost whereas the pollution discharge cost is listed separately. The cost of transporting printed components can be calculated in two different methods

No.	Cost composition	Cost calculation
(1)	Sub-engineering fee	$=\Sigma[(a) \times (b)]$
(a)	Unit cost	= (i) + (ii) + (iii) + (iv)
(i)	Labor cost	= Amount of labor \times unit labor cost
(ii)	Material cost	= Amount of material \times unit material cost
(iii)	Machine cost	= Amount of machine × unit machine cost
(iv)	Management cost	=[(i) + (iii)] \times rate of management fee
(v)	Profit	Determined by manufacturers
(vi)	VAT	Determined by manufacturers
(b)	Sub-engineering quantity	
2)	Cost of taking measures	=(c) + (d)
(C)	Cost for taking measures (countable)	$=\Sigma((b) \times rate)$
(d)	Cost for taking measures (uncountable)	= (vii) + (viii)
(vii)	Safety construction	= Base amount \times rate of safe construction
(∨iii)	Other measures	 Base amount × rate of other measures as determined by management authority
3)	Other project cost	Provisional sums, cost of daywork, contracting management fe
4)	Pollution discharge cost	According to actual cost
	Cost of onsite assembly	= (1) + (2) + (3) + (4)

practically due to its dual properties. One option is that the printing company is responsible for the delivery and the delivery cost is counted as manufacturing cost, with value added tax (VAT) is 17%. The other option is that the transportation is subcontracted by a logistic company, which belongs to the transportation and logistics industry, VAT is 11%. The VAT rate shall be calculated according to actual cases.

4 The cost calculation method of C3DP

There are a few number of buildings printed by C3DP method because the C3DP is a newly emerged technology. There is no universal standard or technical system in C3DP. It is difficult for construction companies to initiate mass production with C3DP because of the high cost in the investment and low demand in the market. The research into the cost calculation method is beneficial to promoting the C3DP.

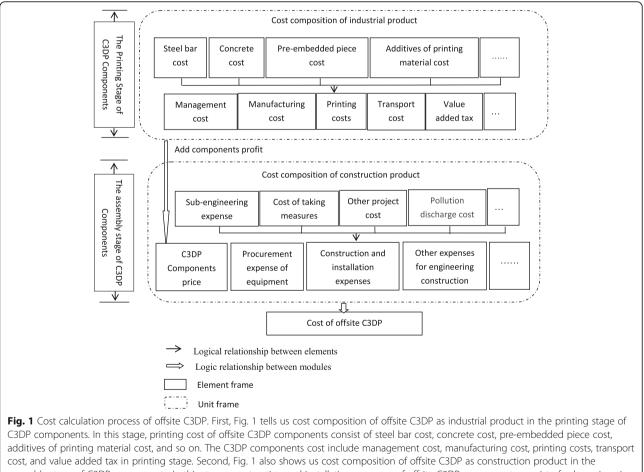
4.1 Cost calculation of offsite C3DP

Offsite C3DP process is composed of two stages, components printing and site assembly, belonging to industrial construction products respectively. The cost calculation of both processes shall follow the regulations based on their properties. The labor and material cost of components manufacturing cannot be counted in the labor and material cost in assembly stage, because printed components belong to manufacturing industry and the labor and material cost are already integrated into the components.

The cost of onsite C3DP is the sum of both component printing cost and the assembly cost.

4.1.1 The cost structure in component printing stage

The component printing stage is characteristic stage exclusively in C3DP compared with conventional construction. The cost in component printing stage shall be studied independently considering that the printing factory will be



assembly stage of C3DP components. In this stage, construction and installation expenses of offsite C3DP components consist of sub-engineering expense, cost of taking measures, other project cost, pollution discharge cost, and so on. The C3DP components cost include C3DP components price, procurement expense of equipment, construction and installation expense, and other expenses for engineering construction in assembly stage. The C3DP components profit of all cost composition in assembly stage plus components profit. To summarize, cost of offsite C3DP is the sum of C3DP components profit, printing stage cost, and assembly stage cost

developed as an independent sector instead of an auxiliary department of the construction company.

The cost of 3D printed components follows the regulations in industrial products. The price is cost price including manufacturing cost and all charges arising during manufacturing period, considering that there is currently not standardized manufacturing process for C3DP. The cost of manufacturing cost includes printing cost (direct material, direct salary) and manufacturing cost. The charges arising during manufacturing period includes management cost, accounting cost, and sales cost. The interest of printing is included in the cost of printed components because the end product of 3D printing is the input element of the assembly of next stage. Consumption tax and resource tax are not applicable to 3D printed components, whereas the value added tax shall be topped up on the cost price together with transportation cost, to sum up, the cost of 3D printed components.

Usually, the management cost refers to all the charges arising in the manufacturing period in the indirect fee in the construction sector, which helps to compare with the installation cost by simplifying the cost structure. Table 3 is the cost calculation method of printed components.

4.1.2 The cost structure in assembly stage

According to the GB50500-2013, all-cost unit pricing method is used in assembly stage, in which all the insurance, housing fund, and taxes are counted into the unit price. The cost in assembly stage includes the sub-engineering fee, cost of taking measures, and other project costs, which is detailed structured in Table 4.

The provisional sums are specified in contracts between the owner and contractor. Contracting management fee is calculated according to the bidding documents and as per requirement from the contractor.

4.1.3 Analysis of cost calculation in offsite C3DP

The cost of offsite C3DP is made up of cost in printing and assembly stage, which is characterized by industry and construction products, respectively. The composition structure is indicated in Fig. 1.

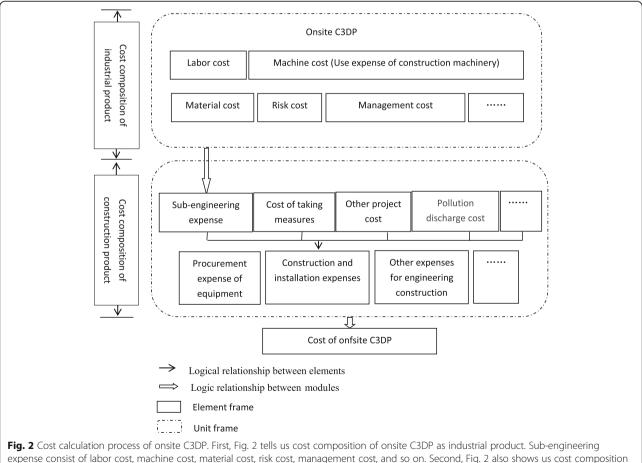


Fig. 2 Cost calculation process of onsite C3DP. First, Fig. 2 tells us cost composition of onsite C3DP as industrial product. Sub-engineering expense consist of labor cost, machine cost, material cost, risk cost, management cost, and so on. Second, Fig. 2 also shows us cost composition of onsite C3DP as construction product. The construction and installation expense consist of sub-engineering expense, cost of taking measures, other project cost, pollution discharge cost, and so on. The cost of onsite C3DP is the sum of procurement expense of equipment, construction and installation expenses, other expenses for engineering construction, and so on

0	2
6	\Box
ĉ	3
	~
	Isite
	S
	ō
-	0
	and
	σ
9	202
(
Ċ	3
	a)
	ottsite
5	5
	5
	~
	0
	Ë
	IJ
	D D
	constr
	S
	õ
	Ō
-	iparison among conventional construci
	č
	otio
	Ę
	5
	\geq
	5
	0
	ğ
	ĕ
	ð
	aM
	ā
	6
	ō
	SI
	a
	ð
	E
	00
	0
	St
(Lost com
	\mathcal{I}
	n
	Ð
1	able
	ð
	-

Compared items	Conventional construction	Offsite C3DP	Onsite C3DP	Influence on C3DP
Construction method	Concrete is caste onsite.	Components are printed offsite and assembled onsite.	Structures are printed onsite.	The cost is characterized by both properties of construction and industrial products.
Components fabrication session	This session is not included in conventional construction. In the case that components need to be fabricated, they are completed at the site or in the site factory.	In the offsite C3DP, printing is done according to the detailed design with high precision control by the automation and control technology.	In the onsite C3DP, printing is done according to the detailed design with high precision control by the automation and control technology.	The printing of components and buildings is characterized as industrial products, and thus, the cost of components shall be adjusted according to its properties.
Site construction Ground and foundation engineering	No difference in cost	No difference in cost	No difference in cost	No difference in cost.
Main work Concreting	Concreting is the major part in site construction and its quality is the key controlling element.	The concreting is done in 3D printing factory instead of site	Concreting is done at site.	There is reduction in human labor cost, material cost, and machine cost in C3DP.
Masonry	Ordinary clay brick, bearing hollow clay brick, and all kinds of small- and medium-sized bricks are used construct traditional building wall.	Not applicable The walls are printed with cement or other printable construction material.	The walls are printed with cement or other printable construction material.	This cost is eliminated.
Formworks	A large number of formworks are required.	Not applicable	Not applicable	This cost is eliminated.
Decoration works	Decorative works including applying plaster on facade is needed.	The decorative work reduces because no plaster needs to be applied on façade.	The decorative work reduces because no plaster needs to be applied on façade.	The decoration works are included in printing stage.
Installation	HVAC and electrical installation	Printed components are integrated with piping works for HVAC and electrical wiring. A minimum of installation is required at site.	Printed components are integrated with piping works for HVAC and electrical wiring. A minimum of installation is required at site.	The labor requirement because part of installation work is included in printing stage.
Hoisting works	Usually hoisting large piece of components is not required at site.	A major construction procedure at site assembly, thus there is the strict requirement on heavy machines.	Not applicable	Hoisting works increases in onsite C3DP.
Construction measures	The construction site is full of formworks and scaffolding. Repeatedly erecting the formworks is needed.	A number of formworks and scaffolding reduce.	A number of formworks and scaffolding reduce.	The cost in construction measures reduces.
Material consumption	High material consumption rate and frequent leakage problems	Accurate control of material usage. Low rate of material waste	Accurate control of material usage. Low rate of material waste	The amount of material consumption reduces.

In printing stage, the printing cost of components, including steel bar cost, concrete cost, pre-embedded piece cost, and additives of printing material cost. The management cost, together with manufacturing cost, printing costs, transport cost, value added tax, and so on, in construction sector sums up the total cost of offsite C3DP.

In assembly stage, Fig. 1 shows us cost composition of offsite C3DP components as construction product. The construction and installation expenses of offsite C3DP components consist of sub-engineering expense, cost of taking measures, other project cost, pollution discharge cost, and so on. The C3DP components cost include C3DP components price, procurement expense of equipment, construction and installation expense, and other expenses for engineering construction in assembly stage. The C3DP components price is the sum of all cost composition in assembly stage plus components profit.

To summarize, cost of offsite C3DP is the sum of C3DP components profit, printing stage cost, and assembly stage cost.

4.2 Cost calculation of onsite C3DP

The 3D printed building is characterized as the industrial product. The cost calculation structure of onsite C3DP is similar to Fig. 1. The cost features of the industrial product, such as the labor cost, material cost, machine cost, management fee and risk cost, are integrated into the sub-engineering cost of construction product cost composition, as indicated in Fig. 2. All the construction product cost compositions, including sub-engineering cost, the cost of taking measures, other project cost, and pollution discharge cost, sum up as installation engineering cost, together with the equipment cost and other construction cost to add up the total cost of onsite C3DP. This structure is based on the current level of technology and applications in the industry by considering three aspects, the height of building achieved with C3DP and the fact that the contractors are responsible for C3DP now and in long future.

5 Results and discussion

The emerging of C3DP technology has posed challenges to the cost calculation in tradition method, and actually, the cost composition is different from the conventional cost compositions. A summary of the difference in cost compositions among conventional construction, offsite C3DP, and onsite C3DP is presented in Table 5.

6 Conclusions

From the above analysis, it is obvious that the cost of C3DP is more sensitive to social change. When calculating costs, both offsite and onsite factors need to be taken into consideration. This paper studied the cost compositions

of onsite and offsite C3DP with considerations on properties of both industrial and construction products and proposed a new method of cost calculation for C3DP. This method separately analyses the cost calculation of components printing, components assembly, and onsite C3DP to emphasize the fundamental difference between the industrial and construction products in the cost calculation. The summary of influence on cost calculation brought by introducing C3DP to construction cost structure was given at the end.

The time cost of C3DP is an important topic for future study. This is because the construction duration is positively proportional to the company expense. Currently, the time auditing is not included in conventional construction, and the companies are ignorant of such audit, which unconsciously increases the actual cost of construction which is not reflected in the financial statement. The absence of such information affects the scientific decision-making and covers up real competitiveness of C3DP.

Acknowledgements

The research presented in this paper was supported by Construction 3D Printing Research Unit, Singapore.

Funding

This work is part of the TD13-5019(Public Project and Construction Cost Management). The authors would like to gratefully acknowledge the sponsor. It is "Innovation team training plan" of Colleges and Universities during 13th Five-Year Plan in Tianjin.

Authors' contributions

HY is the main writer of this paper. She proposed the main idea, deduced the cost calculation process of construction3D printing, completed the calculation model, and analyzed the result. JKHC gave very important suggestions for the cost calculation target and process. YC gave some important suggestions for the cost calculation theory and English writing. YL gave some cost calculations suggestions from the architectural perspective and made a later revision of the paper. All authors read and approved the final manuscript.

Competing interests

The authors declare that they have no competing interests.

Publisher's Note

Springer Nature remains neutral with regard to jurisdictional claims in published maps and institutional affiliations.

Author details

¹School of Management, Tianjin University of Technology, Binshuixi Road, Xiqing District, Tianjin 300384, China. ²School of Design & Environment, National University of Singapore, 4 Architecture Drive, Singapore 117566, Singapore.

Received: 8 March 2018 Accepted: 30 May 2018 Published online: 14 June 2018

References

- W Gao, Y Zhang, D Ramanujan, K Ramani, Y Chen, CB Williams, et al., The status, challenges, and future of additive manufacturing in engineering. Comput. Aided Des. 69(C), 65–89 (2015)
- TD Ngoa, A Kashania, G Imbalzanoa, KTQ Nguyena, D Huib, Additive manufacturing (3D printing): a review of materials, methods, applications and challenges. Composites. Part B 143, 172–196 (2018)

- A Kazemian, X Yuan, E Cochran, B Khoshnevis, Cementitious materials for construction-scale 3D printing: laboratory testing of fresh printing mixture. Constr. Build. Mater. 145, 639–647 (2017)
- M Xia, J Sanjayan, Method of formulating geopolymer for 3D printing for construction applications. Mater. Des. 110, 382–390 (2016)
- M Sakin, YC Kiroglu, 3D printing of buildings: construction of the sustainable houses of the future by BIM. Energy Procedia 134, 702–711 (2017)
- SC Paul, WDT Yi, B Panda, MJ Tan, Fresh and hardened properties of 3D printable cementitious materials for building and construction. Research article, Archives of Civil and Mechanical Engineering 18(1), 311–319 (2018)
- Biranchi Panda, Ming Jen Tan. Experimental study on mix proportion and fresh properties of fly ash based geopolymer for 3D concrete printing, Ceramics International, In press, corrected proof, Available online 8 March 2018(2018)
- F Bos, R Wolfs, Z Ahmed, T Salet, Additive manufacturing of concrete in construction: potentials and challenges of 3D concrete printing. Virtual & Physical Prototyping 11(3), 209–225 (2016)
- I Hager, A Golonka, R Putanowicz, 3D printing of buildings and building components as the future of sustainable construction? Procedia Engineering 151, 292–299 (2016)
- 10. J Song, X Hu, Research on the review of 3D printing technology in construction. Huazhong Architecture (2), 7–10 (2015)
- L Wang, R Xu, D Miao, G Jin, J Ge, J Bai, Study on 3D printing construction technique based on the Suzhou testing building. Construction Technology 44(10), 89–91+100 (2015)
- C Gosselin, R Duballet, P Roux, N Gaudillière, J Dirrenberger, P Morel, Largescale 3D printing of ultra-high performance concrete—a new processing route for architects and builders. Mater. Des. 100, 102–109 (2016)
- Nathalie Labonnote, Anders Rønnquist, Bendik Manum, Petra Rüther. Additive construction: state-of-the-art, challenges and opportunities, Automation in Construction, 72.pp.347–366(2016)
- 14. L Fu, Jun Yong, J Lu, X Wang, Industrialization construction cost valuation based on component. J. Civ. Eng. Manag. **34**(1), 61–66 (2017)
- S Wang, C Wang, Comparison of cost between prefabricated building and traditional cast-in-place building. Construction and Budget (7), 26–29 (2014)
- 16. N Erman, Research on the pricing of integrated precast housing construction project. Engineering and technology **17**(4), 316+334 (2017)
- R Duballet, O Baverel, J Dirrenberger, Classification of building systems for concrete 3D printing. Autom. Constr. 83, 247–258 (2017)
- A Al-Ahmari, W Ameen, MH Abidi, SH Mian, Evaluation of 3D printing approach for manual assembly training. Int. J. Ind. Ergon. 66, 57–62 (2018)

Submit your manuscript to a SpringerOpen[®] journal and benefit from:

- Convenient online submission
- Rigorous peer review
- Open access: articles freely available online
- High visibility within the field
- Retaining the copyright to your article

Submit your next manuscript at > springeropen.com